$\mathbf{R} \cdot \mathbf{I} \cdot \mathbf{T}$

Web Framework for Evaluating Handwritten Math Recognition

Department of Computer Science, Rochester Institute of Technology

Objective

Create a website for compiling and publishing evaluation results for CROHME 2016 (Competition on Recognition of On-line Handwritten Mathematical Expression) [1].

Motivation

LgEval library (in python) used for evaluating structural pattern recognition systems: command line tools (bash). LgEval was developed at RIT & IRCCyN (France).

Our new web framework makes user easier to view and organize results produced by LgEval.

Framework Design Pattern

Model describes the data structure or database schema. Developer provide the Model.

View is the output representation of information. Determines what a user sees after execute the function.

View and the Template map the Model to an URL.

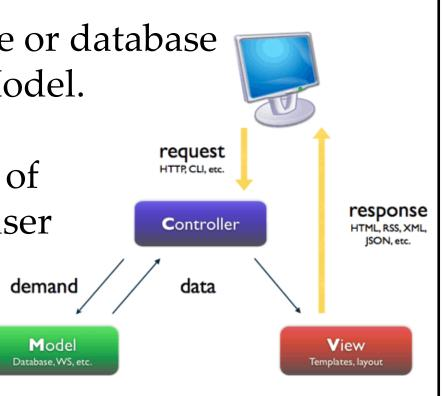



Fig 1. MVC Design Pattern [2]

Django act as Controller to handle the browser request and interact with Model and View.

Development Tools

Programming Language: Python 2.7 Web Framework: Django 1.9 Database: SQLite Evaluation Tool: LgEval Library Front-end: HTML, CSS, JavaScript



Yi Huang, Prof. Richard Zanibbi

Evaluation Metrics

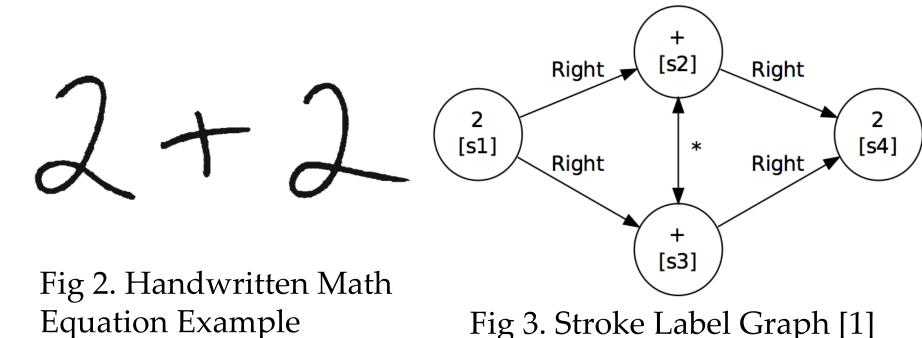
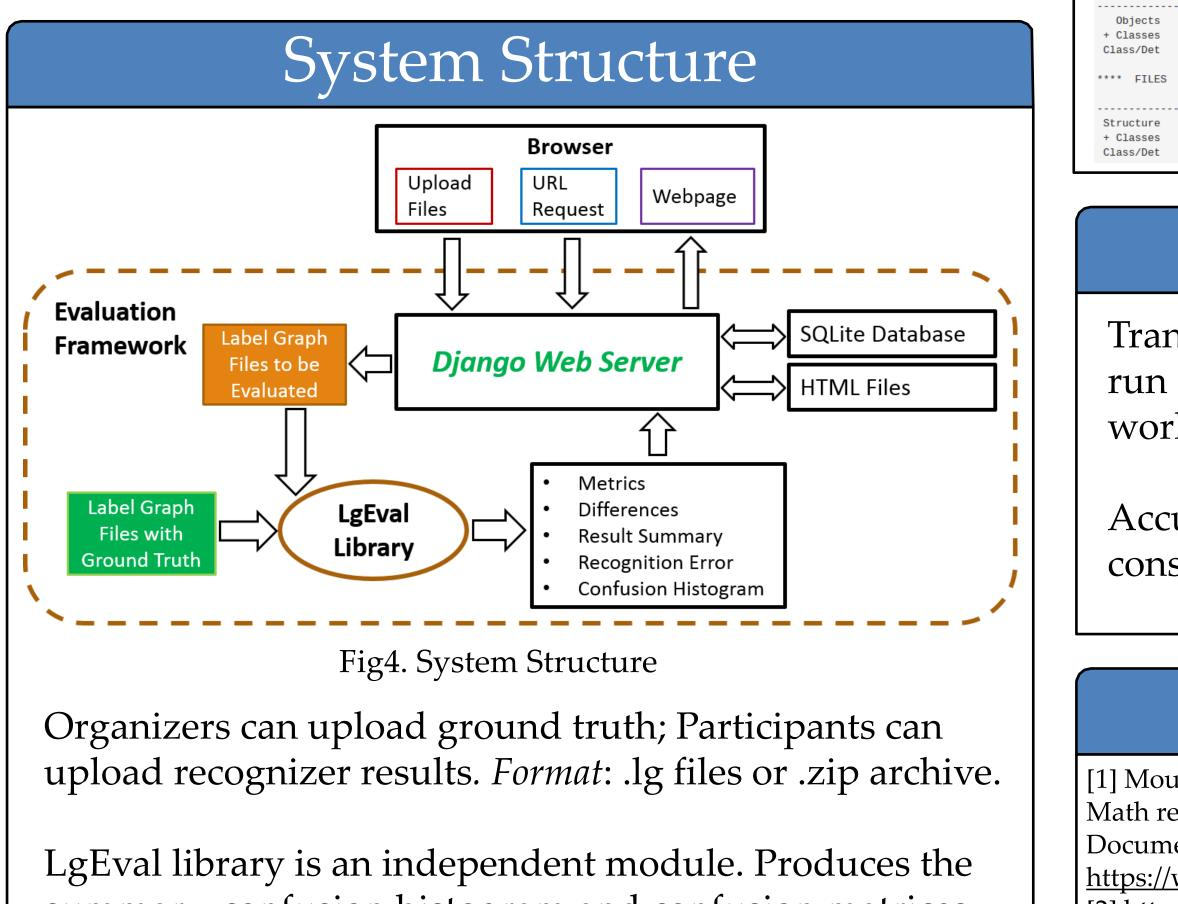


Fig 3. Stroke Label Graph [1]

Stroke Label Graph for '2+2' written with four strokes. Each strokes is represented by a node, named by s1-s4.

Each node is labeled with the symbol class the stroke belongs to.

Edges between nodes could identify both the segmentation and spatial relationships between symbols.



summary, confusion histogram and confusion matrices.

TASK1 | Total

Lg_task1_sub1.z

TASK2 | Total S

Lg_task2_sub1.zi

TASK3 | Total

The evaluating i

LgEval Evaluati

**** PRIMITIVE Directed Ra

> Nodes Edges

Nodes

Node Pairs

**** OBJECTS

Sub 1

Sub 1

TASK1

 \bigcirc

Sub 1

Interface												
ıbmission(s): 1												
	Ехр	ression Rate	ession Rate			Submit Time			Result Links			
р	50.0) %		М	May 16, 2016, 9:43 a.m.			Su	Summary confHist1 c		onfHist2 confMat	
		Visualize Errors:										
	Create Graphs+InkML											
	 Symbol Layout Tree Stroke Label Graph 											
bmission(s): 1												
	Expression				n Rate				Submit Time			
р	60.0 %								May 16, 2016, 9:44 a.m.			
ıbmission(s): 1												
s in process												
	TASK2			TASK3 TASK4								
	0	0		0			8		1	1 errors	1 errors	
on Summary										() cin		
S **	*****			*****						\sin \sin	Right Right	
te(%)	Total	Correct	Errors	SegErr	ClErr	RelErr				\sin \sin \sin	i	
97.45 99.39	235 5448	229 5415	6 33	10	2	21					Right Right	
te(%)	Total	Correct	Errors			RelErr				(\sin	n	
97.45	235	229	6									
99.08	2724	2699	25	5	1	19						
*****		2RP/(R+P)	Targets	Correct	FalseNeg	*Detected	********** *FalsePos		1	1 errors	1 errors	
99.25	97.79	98.52	134	133	1	136	3					
97.76 98.50	96.32	97.04	134 133	131 131	3	136	5					
										(2)		
te(%)		Correct	Errors							U		
80.00 50.00	10 10	8 5	2 5	*Final								
62.50	8	5										

Conclusion

Transparency: each individual evaluating process could run separately and let the users feel that the server is just working on his/her task alone.

Accuracy: the result from the web framework is consistent with the one produced from command line.

References

[1] Mouchère, H., Zanibbi, R., et al. "Advancing the state of the art for handwritten Math recognition: the CROHME competitions, 2011–2014." International Journal on Document Analysis and Recognition (IJDAR) (to appear 2016): 1-17. https://www.cs.rit.edu/~rlaz/files/CROHME_revision.pdf [2] https://docs.djangoproject.com/en/1.9